

Thursday, June 28, 2018

FX Themes/Strategy/Trading Ideas

- The USD stepped higher overnight, with the DXY index pushing close to 95.50, before easing to close at 95.29. Risk-off tone continues to dominate trading, with antipodeans underperforming and 10y UST yields falling towards the 2.80% level. The EUR and GBP also took a hit on political concerns.
- Broad USD prospects over the near term continue to be driven by the EUR. Shorts flushed out in the EUR's run to 1.1700 appeared to re-engage, emboldened by unresolved tensions over immigration within Merkel's coalition. Next discussions scheduled on Sunday, and further failure may set a negative tone for the EUR early next week.
- Of more immediate concern is the ECB minutes (0800 GMT) and German CPI prints (1200 GMT) today, before the French and aggregate CPI prints tomorrow. This coincides with US GDP (1230 GMT) today and PCE inflation tomorrow. Disappointment relative to the US data-prints today may pressure the EUR to retest the 1.1509 lows
- Trade issues cloud central banks' appetite for more policy normalization. Note Bank of Canada's (BOC) Poloz sounding cautious over the trade issues. He is expected to factor its impacts into the next policy decision. This dampened rate hike expectations at the BOC. Note that market implied odds for a rate hike fell to evens, from above 60% before the speech and close to 80% after the last policy meeting.
- The Reserve Bank of New Zealand (RBNZ) held rates unchanged, essentially delivering a dovish hold. Rate cut risks remains very real at RBNZ, perhaps the most dovish in the G10 space apart from the Bank of Japan.
- Elsewhere in the central bank space, watch BOE's Haldane (1330 GMT) and Fed's Bullard (1445 GMT). Note that Haldane's switch to voting for a rate hike inspired expectations for the BOE to hike in August, and provided tailwind for the GBP (although dissipated by now). Watch for further clarification from him, with the GBP perhaps seeing a temporary lift if he comes out hawkish.
- On the data front, watch also for US initial jobless claims and continuing claims (1230 GMT).

Treasury Research & Strategy

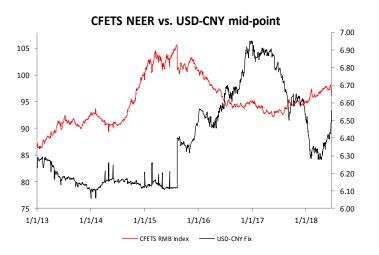
Terence Wu +65 6530 4367 TerenceWu@ocbc.com



Asian FX

- The White House continues to flip-flop on trade issues. Early signs were positive as Trump decided against using emergency powers to curb Chinese investment. Instead, he favoured the expansion of investigative powers of a Congress-based committee on tech investments. Legislation to put this in action will take months to get through Congress, and we think this may no longer be an issue in the near term.
- However, Kudlow later came out claiming that Trump will not retreat on China.
 At this stage, the 6 July deadline for tariff imposition is barely one week away, and there are no signs of ongoing negotiation (at least not to public knowledge). We think there is a real chance that the first round of tariffs on US\$34bn worth on imports will be imposed.
- Comments from Kudlow, together with broad-based EM FX weakness, soured risk appetite overnight. Our FX Sentiment Index (FXSI) marched again towards the Risk-Off zone, but still staying below that level.
- Expect risk sentiments to remain edgy into the end of the week, and throughout next week till 6 July. Expect the Asian Currency Index (ACI) to buoyant into the end of the week.
- In terms of Asian portfolio flows, the country-specific picture remains similar
 to recent sessions, with heaviest outflows centred on Taiwan equities. Note
 however, aggregated equity outflows on a rolling 60D basis are at historically
 stretched levels. Further equity outflows from current levels may be limited,
 with a turn in fortunes perhaps close by. Aggregated bond flows remain in
 inflow territory, well within historical confines.
- **SGD NEER:** The SGD NEER held approximately constant this morning, standing around +0.17% above its perceived parity level (1.3693). The NEER-implied USD-SGD thresholds were firmer as the broad USD pushed to year-to-date highs. Continue to expect the pair to fluctuate within the corridor set by the -0.10% (1.3706) and +0.30% (1.3652) thresholds intra-day.
- **Singapore**: The USD-SGD is pushing against long term technical levels at 200 week-MA (1.3645) and 100 week-MA (1.3685). Expect some resistance around these levels, ahead of 1.3700 and 1.3714.
- **CFETS RMB Index**: The USD-CNY mid-point was set higher, by less than expected, at 6.5960 compared to 6.5569 on Wednesday. The CFETS RMB Index weakened marginally to 95.84, compared to 96.15 previously.
- China: Note that the midpoint is fixed lower than market consensus for the third consecutive session. While the PBoC may be seeking to curtail the pace of depreciation, we think efforts on this front will be half-hearted at best for now. Note that the RMB is still firmer year-to-date on a basket basis. Serious considerations to rein in on the pace of depreciation may not be forthcoming until the CFETS RMB Index edges close to 95.00. Today's fix appears to be an attempt to keep to long-held daily percentage deviation thresholds, in order to limit volatility on the spot.







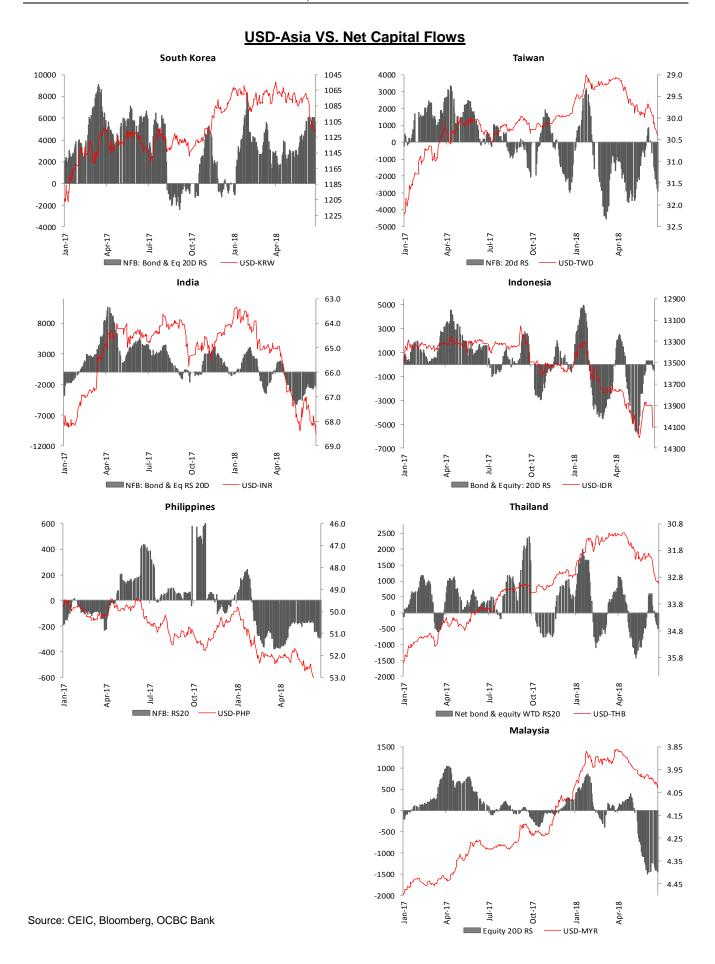
Source: OCBC Bank, Bloomberg

Short term Asian FX views

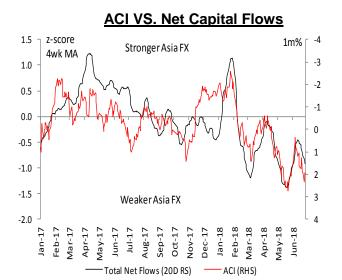
Currency	Bias	Rationale
USD-CNH	1	Sino-US trade tensions becoming base case, 6 July is the key date; rapid depreciation of the RMB complex putting upward pressure on USD-Asia as a whole; USD-CNY midpoint fix coming in lower than consensus, perhaps reflecting some intention to hold back the pace of RMB depreciation.
USD-KRW	↑	Net portfolio inflows remain at healthy levels; may suffer significant collateral damage if Sino-US trade war escalates; minutes of the 24 May BOK meeting reveal discussion towards reducing policy accomodation
USD-TWD	↑	Equity outflows re-asserting after short reprieve; pair led higher by the weakening RMB complex
USD-INR	↔/↑	May inflation prints in line, but continue to show accelerating price pressures; current account deficit widened more than expected; RBI ease foreign ownership caps on government bonds while using OMO to support the local bond market
USD-SGD	↑	Latest MAS Survey reflects an easing of inflation projections; SGD NEER near parity, but watch economic prints for any deterioration; pair responsive to broad USD movements
USD-MYR	↑	Shifts in policy direction under PH government may spur re-assessment of asset markets; sustained net equity outflows following election outcome
USD-IDR	↑	Coordinated effort by the government and BI may limit USD-IDR gains, but will not fundamentally reverse the trend; further rate hike expected this week; wider than expected trade balance negative for IDR
USD-THB	↑	BOT remains a laggard among the Asian central banks, keeping rates unchanged in the latest meeting; note official tolerance over weakening THB; bond outflows re-asserting after a short reprieve
USD-PHP	↑	BSP hiked rates in the latest meeting, signaling further rate hikes to come; PHP remains pressured due to intensifying outflows

Source: OCBC Bank

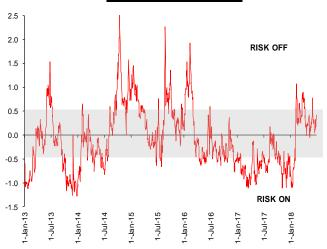








FX Sentiment Index



Source: OCBC Bank Source: OCBC Bank

	1M Correlation Matrix											
	DXY	USGG10	CNY	SPX	MSELCAPF	CRY	JPY	CL1	VIX	ITRXEX	CNH	EUR
DXY	1.000	-0.553	0.647	-0.308	-0.713	-0.528	0.279	0.466	0.422	0.209	0.723	-0.959
CHF	0.915	-0.320	0.442	-0.056	-0.514	-0.481	0.421	0.341	0.181	-0.002	0.536	-0.886
SGD	0.857	-0.533	0.926	-0.349	-0.900	-0.662	0.311	0.647	0.582	0.497	0.940	-0.715
IDR	0.820	-0.554	0.935	-0.428	-0.922	-0.616	0.241	0.758	0.777	0.718	0.930	-0.653
CAD	0.803	-0.341	0.862	-0.129	-0.777	-0.807	0.496	0.505	0.393	0.372	0.878	-0.619
INR	0.786	-0.463	0.829	-0.259	-0.802	-0.592	0.316	0.551	0.544	0.540	0.837	-0.638
KRW	0.755	-0.372	0.918	-0.181	-0.863	-0.737	0.468	0.581	0.462	0.450	0.914	-0.551
THB	0.751	-0.519	0.922	-0.326	-0.859	-0.733	0.344	0.527	0.599	0.567	0.919	-0.595
TWD	0.725	-0.554	0.944	-0.496	-0.963	-0.517	0.119	0.707	0.733	0.643	0.945	-0.583
CNH	0.723	-0.563	0.994	-0.452	-0.919	-0.519	0.275		0.679	0.626	1.000	-0.562
MYR	0.720	-0.636	0.924	-0.387	-0.868	-0.567	0.348		0.721	0.766	0.943	-0.575
PHP	0.670	-0.117	0.762	0.063	-0.698	-0.737	0.629		0.292	0.342	0.762	-0.460
CNY	0.647	-0.490	1.000	-0.476	-0.930	-0.516	0.215	0.757	0.696	0.648	0.994	-0.472
JPY	0.279	0.475	0.215	0.666	-0.015	-0.621	1.000		-0.449	-0.317	0.275	-0.084
USGG10	-0.553	1.000	-0.490	0.890	0.628	-0.189	0.475		-0.861	-0.674	-0.563	0.619
NZD	-0.886	0.657	-0.876	0.485	0.881	0.514	-0.185		-0.680	-0.577	-0.918	0.787
AUD	-0.900	0.492	-0.832	0.239	0.832	0.673	-0.368	-0.555	-0.482	-0.419	-0.859	0.771
GBP	-0.945	0.628	-0.753	0.429	0.839	0.460	-0.197	-0.617	-0.564	-0.373	-0.815	0.875
EUR	-0.959	0.619	-0.472	0.398	0.608	0.320	-0.084	-0.390	-0.432	-0.161	-0.562	1.000

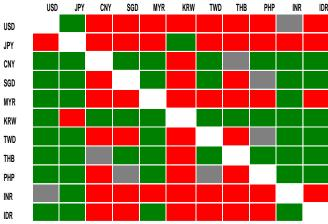
Technical support and resistance levels

	S2	S1	Current	R1	R2
EUR-USD	1.1507	1.1509	1.1570	1.1600	1.1806
GBP-USD	1.3100	1.3102	1.3117	1.3200	1.3454
AUD-USD	0.7300	0.7324	0.7359	0.7400	0.7523
NZD-USD	0.6700	0.6769	0.6780	0.6787	0.6800
USD-CAD	1.2969	1.3300	1.3333	1.3386	1.3400
USD-JPY	109.75	110.00	110.16	110.20	110.74
USD-SGD	1.3407	1.3600	1.3670	1.3685	1.3700
EUR-SGD	1.5556	1.5800	1.5816	1.5827	1.5900
JPY-SGD	1.2216	1.2400	1.2409	1.2464	1.2478
GBP-SGD	1.7773	1.7900	1.7931	1.8000	1.8035
AUD-SGD	0.9981	1.0000	1.0059	1.0085	1.0100
Gold	1248.07	1252.30	1254.10	1298.77	1300.00
Silver	15.95	16.00	16.09	16.10	16.51
Crude	71.62	72.50	72.56	72.60	73.06

Source: Bloomberg Source: OCBC Bank

G10 FX Heat Map AUD NZD CAD USD SGD MYR AUD NZD EUR GBP JPY CAD USD SGD MYR

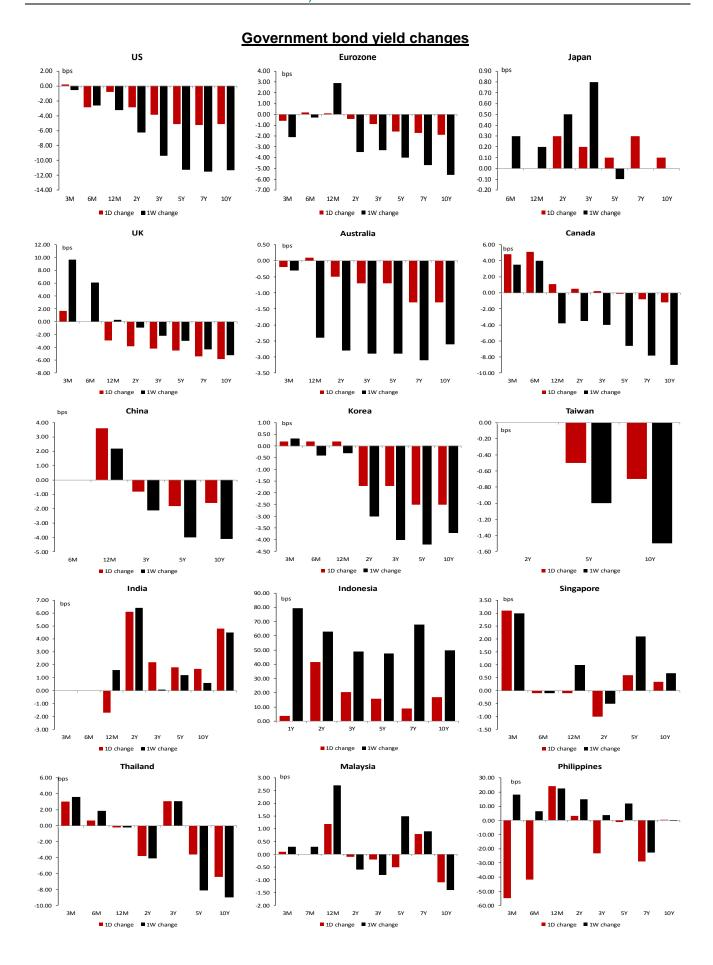




Source: OCBC Bank

Source: OCBC Bank







This publication is solely for information purposes only and may not be published, circulated, reproduced or distributed in whole or in part to any other person without our prior written consent. This publication should not be construed as an offer or solicitation for the subscription, purchase or sale of the securities/instruments mentioned herein. Any forecast on the economy, stock market, bond market and economic trends of the markets provided is not necessarily indicative of the future or likely performance of the securities/instruments. Whilst the information contained herein has been compiled from sources believed to be reliable and we have taken all reasonable care to ensure that the information contained in this publication is not untrue or misleading at the time of publication, we cannot guarantee and we make no representation as to its accuracy or completeness, and you should not act on it without first independently verifying its contents. The securities/instruments mentioned in this publication may not be suitable for investment by all investors. Any opinion or estimate contained in this report is subject to change without notice. We have not given any consideration to and we have not made any investigation of the investment objectives, financial situation or particular needs of the recipient or any class of persons, and accordingly, no warranty whatsoever is given and no liability whatsoever is accepted for any loss arising whether directly or indirectly as a result of the recipient or any class of persons acting on such information or opinion or estimate. This publication may cover a wide range of topics and is not intended to be a comprehensive study or to provide any recommendation or advice on personal investing or financial planning. Accordingly, they should not be relied on or treated as a substitute for specific advice concerning individual situations. Please seek advice from a financial adviser regarding the suitability of any investment product taking into account your specific investment objectives, financial situation or particular needs before you make a commitment to purchase the investment product. OCBC and/or its related and affiliated corporations may at any time make markets in the securities/instruments mentioned in this publication and together with their respective directors and officers, may have or take positions in the securities/instruments mentioned in this publication and may be engaged in purchasing or selling the same for themselves or their clients, and may also perform or seek to perform broking and other investment or securities-related services for the corporations whose securities are mentioned in this publication as well as other parties generally.

This report is intended for your sole use and information. By accepting this report, you agree that you shall not share, communicate, distribute, deliver a copy of or otherwise disclose in any way all or any part of this report or any information contained herein (such report, part thereof and information, "Relevant Materials") to any person or entity (including, without limitation, any overseas office, affiliate, parent entity, subsidiary entity or related entity) (any such person or entity, a "Relevant Entity") in breach of any law, rule, regulation, guidance or similar. In particular, you agree not to share, communicate, distribute, deliver or otherwise disclose any Relevant Materials to any Relevant Entity that is subject to the Markets in Financial Instruments Directive (2014/65/EU) ("MiFID") and the EU's Markets in Financial Instruments Regulation (600/2014) ("MiFIR") (together referred to as "MiFID II"), or any part thereof, as implemented in any jurisdiction. No member of the OCBC Group shall be liable or responsible for the compliance by you or any Relevant Entity with any law, rule, regulation, guidance or similar (including, without limitation, MiFID II, as implemented in any jurisdiction).

Co.Reg.no.:193200032W